

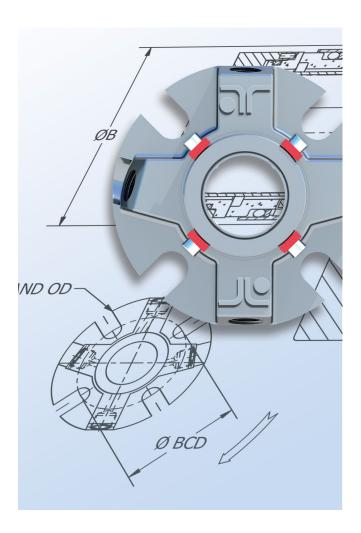
Thomson Advanced Cartridge T.A.C. SERIES



A FULL RANGE OF UNIVERSAL CARTRIDGE MECHANICAL SEALS

TAC Mechanical Seals

The Thomson Advanced Cartridge seal (TAC) is a family of mechanical seals designed for maximum versatility, increased reliability and plant-wide standardization. TAC seals are engineered to fit virtually all centrifugal ANSI pump makes and models from manufacturers around the globe. All TAC seals feature interchangeable internal parts which are designed to withstand the most extreme conditions. TAC seals incorporate the latest sealing technology, making them ideal for a variety of duties ranging from aggressive chemicals to abrasive slurries. The TAC seal is a true all-in-one for general service.



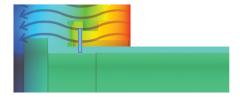
50 Year Pedigree

For over half a century, the AR Thomson Group has specialized in fluid sealing solutions including mechanical seal service and repair. During this time, we have been challenged with some of the most extreme and demanding seal applications found in the industry. The knowledge we have gained from this experience, and the feedback from our customers, has culminated in the Thomson Advanced Cartridge seal family. The advanced features of the TAC seal act together to improve the reliability of your rotating equipment. Some key examples:

TAC Thermal Management System

Heat build up is the number one threat to mechanical seal longevity. The TAC seal family has powerful defense measures to combat this threat:

- Pumping Ring Maximizes barrier fluid flow in the dual arrangement.
- Heat Transfer Ring Greatly increases heat transfer away
 - from the faces out to the process.
- Oversized Flush Ports Increases barrier fluid flow in the dual arrangement.






Heat build up at face with without heat transfer ring



Modern Design




Monolithic faces prevent deformation in extreme conditions which increases reliability.

TAC seals incorporate the latest technology to increase reliability and dependability:

- Monolithic Seal Faces Ensures face stability in extreme conditions.
- · Stationary Springs Self-aligning faces.
- Hardened Drive Screws Ensures a secure, positive drive.
- Superior Gland Seal Universal Eclipse 7576 gasket.

Customizable




Bi-Metallic TAC 44 with exotic alloy wetted parts.

The TAC Seal can be sourced in a multitude of material combinations including bi-metallic and full exotic alloys such as:

- Alloy 20
- · Hastelloy C
- Titanium
- CD4MCu

Advanced Face Material Range



- Silicon Carbide
- Tungsten Carbide
- CVD Diamond Coated
- Graphitized Carbon

Retrofits Virtually All Pumps

Compact design for maximum versatility. Retrofits most centrifugal pumps such as:

- Goulds
- Durco
- Worthington
- IDP
- Taco
- A-C
- Hayward-Gordon

- Cornell
- Canada Pump
- Moyno
- Nash
- Viking
- Weir
- Wemco


TAC 33 - Premium Single Cartridge Seal

The TAC-33 is a premium single cartridge seal that has the same rugged internals as the TAC-44 along with quench containment device and heat management features.



KEY FEATURES AND ADVANTAGES:

- 1. Heat Transfer Ring: Conducts facegenerated heat away from the seal.
- 2. Superior Gland Gasket: Eclipse 7576 with Universal chemical compatibility.
- 3. Monolithic Faces: Ensures face stability in extreme conditions.
- 4. Heavy Duty 316SS Gland: Eliminates distortion and uneven loading.
- 5. Tangential Ports: Bi-directional flush.
- 6. Stationary Springs: Isolated from process and allows faces to self-align.
- 7. Close Tolerance Bushing: For containing process media or adding quench and drain.
- 8. Hardened Set Screws: For a secure, positive drive.






TAC 44 - Premium Dual Cartridge Seal


The TAC-44 is a premium dual seal in the TAC line-up. With many advanced features supplied as standard, the TAC 44 is extremely reliable and highly versatile.



KEY FEATURES AND ADVANTAGES:

- Heat Transfer Ring: Conducts face-generated heat away from the seal.
- 2. Monolithic Faces: Ensures face stability in extreme conditions.
- 3. Stationary Springs: Isolated from the process and allow faces to self-align.
- 4. Superior Gland Gasket: Eclipse 7576 with universal chemical compatibility.
- 5. Integral Pumping Ring: Greatly increases barrier circulation rate.
- 6. Oversized Ports: Maximizes barrier fluid exchange.
- 7. Tangential Flush Ports:
 Bi-Directional shaft rotation.
- 8. Heavy Duty 316SS Gland: Prevents distortion and uneven loading.
- 9. Hardened Set Screws: For a secure, positive drive.
- 10. Bi-Metallic and Full Exotic Alloy Available: Can be supplied in exotic alloys for severe chemical and abrasive service.





TAC 11

Single Cartridge with Elliptical Gland

The TAC 11 is a single, stationary spring cartridge seal with an Elliptical gland. This is an economical crossover seal that is intended to replace packing or component seals.



TAC 33

Single Cartridge Seal with Quench

The TAC 33 is a single cartridge seal with premium features including tangential flush ports, quench and drain ports, carbon restriction bushing or quench containment device. The TAC 33 is available in a full range of exotic alloy materials.





TAC 20

Single Cartridge with Flush

The TAC 20 is a single, stationary spring seal with flush port. It is an economical compact seal with basic environmental control capability.

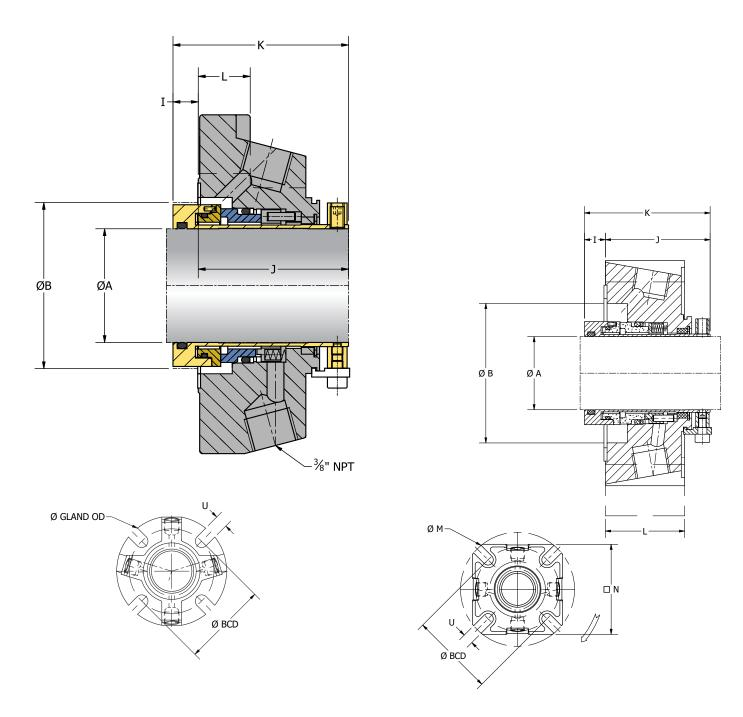


TAC 44

Premium Dual Cartridge Seal

The TAC 44 is a premium dual seal with a heat management system, monolithic faces, bi-directional flush ports and self-aligning faces. The TAC 44 is available in virtually any metallurgy or face combination, making it an extremely versatile seal.

TAC 33 - Standard Dimensions





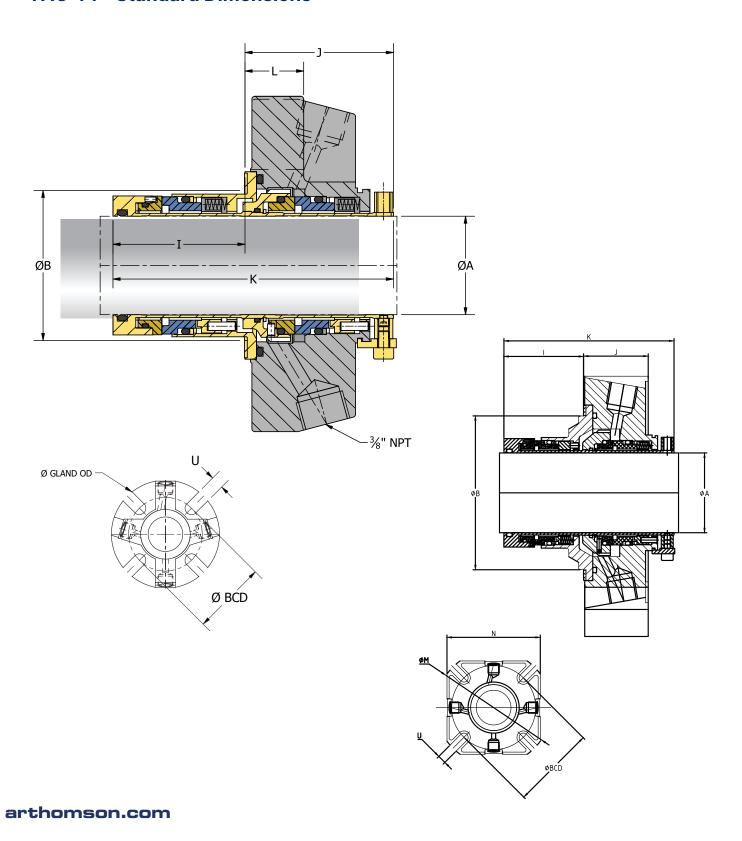
TAC 33

Shaft Diameter	Box Bore Min Max		IB	ОВ	OAL		Gland Diameter	B(Min	CD Max	Bolt Slot
Α	В	В	ı	J	K	L	Gland OD			U
1.000	1.626	1.973	0.346	1.953	2.299	0.587	3.882	2.803	3.362	0.520
1.125	1.752	2.057	0.390	1.976	2.366	0.756	4.008	2.929	3.488	0.520
1.250	1.874	2.300	0.346	2.020	2.366	0.736	4.134	3.213	3.614	0.520
1.375	2.000	2.439	0.366	2.000	2.366	0.736	4.724	3.228	4.173	0.551
1.500	2.250	2.675	0.417	2.044	2.461	0.736	4.756	3.598	4.205	0.551
1.625	2.374	2.789	0.346	2.114	2.461	0.736	4.882	3.768	4.319	0.563
1.750	2.480	2.876	0.386	2.075	2.461	0.736	5.000	3.874	4.437	0.563
1.875	2.625	2.931	0.417	2.043	2.461	0.736	5.000	3.874	4.437	0.563
2.000	2.750	3.100	0.311	2.287	2.598	0.736	5.382	4.000	4.819	0.563
2.125	2.874	3.300	0.378	2.220	2.598	0.736	5.740	4.469	5.055	0.685
2.250	3.000	3.500	0.366	2.232	2.598	0.740	6.382	4.567	5.697	0.685
2.375	3.125	3.659	0.366	2.232	2.598	0.740	6.382	4.720	5.697	0.685
2.500	3.374	3.856	0.138	2.461	2.598	0.756	6.634	5.000	5.949	0.685
2.625	3.626	4.053	0.429	2.287	2.717	0.756	6.634	5.169	5.949	0.685
2.750	3.626	4.053	0.429	2.287	2.717	0.756	6.634	5.169	5.949	0.685
2.875	3.752	4.230	0.429	2.287	2.717	0.756	6.882	5.311	6.197	0.685
3.000	4.000	4.431	0.394	2.323	2.717	0.756	7.634	5.720	6.823	0.811
3.125	4.126	4.785	0.413	2.390	2.803	1.524	7.756	5.846	6.945	0.811
3.250	4.134	4.679	0.425	2.378	2.803	0.630	7.319	5.846	6.508	0.811
3.375	4.374	5.033	0.413	2.390	2.803	1.524	8.008	6.094	7.197	0.811
3.500	4.500	5.041	0.413	2.390	2.803	1.524	8.134	6.220	7.323	0.811
3.625	4.626	5.098	0.413	2.390	2.803	1.524	8.256	6.252	7.445	0.811
3.750	4.724	5.201	0.413	2.390	2.803	1.525	8.634	6.654	7.823	0.811
4.000	5.000	5.625	0.413	2.390	2.803	1.524	8.882	6.760	8.071	0.811
4.500	5.500	6.183	0.413	2.390	2.803	1.524	9.382	7.260	8.571	0.811
4.750	5.752	6.315	0.413	2.390	2.803	1.524	10.256	7.457	9.445	0.811
5.000	6.760	7.260	0.425	2.831	3.256	2.110	11.882	9.882	11.071	0.811
5.250	7.012	7.512	0.425	2.831	3.256	2.110	12.134	10.134	11.323	0.811
5.500	7.500	8.000	0.425	2.831	3.256	2.110	12.567	10.382	11.630	0.937

BIG BORE DIMENSIONS

Shaft Diameter	Box Bore Min Max		IB	ОВ	OAL		Gland Diameter	B(Min	CD Max	Bolt Slot
Α	В	В	ı	J	K	L	Gland OD			U
1.000	2.457	2.856	0.346	1.953	2.299	0.539	4.976	3.654	4.413	0.563
1.125	2.516	2.911	0.390	1.976	2.366	0.575	5.000	3.689	4.449	0.501
1.375	2.626	3.175	0.366	2.000	2.366	1.520	5.374	3.937	4.823	0.501
1.625	3.362	4.033	0.346	2.114	2.461	0.669	6.500	5.000	5.811	0.689
1.750	3.252	4.110	0.386	2.075	2.461	1.520	6.752	4.937	6.201	0.501
1.875	3.626	3.970	0.417	2.043	2.461	1.520	6.752	4.937	6.201	0.551
2.000	3.823	4.348	0.311	2.287	2.598	0.697	7.083	5.283	6.394	0.689
2.125	3.543	4.175	0.378	2.220	2.598	1.539	7.646	5.315	6.957	0.689
2.500	4.724	5.124	0.138	2.461	2.598	0.654	8.000	5.370	7.311	0.689
2.750	4.744	5.108	0.429	2.287	2.717	0.654	8.346	6.063	7.657	0.689
3.000	5.047	5.494	0.394	2.323	2.717	0.654	8.598	5.823	7.787	0.811
4.000	6.189	6.832	0.413	2.390	2.803	1.524	10.181	8.138	9.354	0.827

TAC 44 - Standard Dimensions





TAC 44

Shaft Diameter	Box Bore Min Max		IB	ОВ	OAL		Gland Diameter	B(Min	CD Max	Bolt Slot
Α	В	В	- 1	J	K	L	Gland OD			U
1.000	1.626	1.970	1.776	1.929	3.705	0.630	3.882	2.803	3.362	0.520
1.125	1.752	2.057	1.799	2.039	3.839	0.831	4.008	2.929	3.488	0.520
1.250	1.874	2.309	1.799	2.039	3.839	0.811	4.134	3.213	3.614	0.520
1.375	2.000	2.439	1.799	2.039	3.839	0.811	4.724	3.228	4.173	0.551
1.500	2.252	2.675	1.870	2.126	3.996	0.811	4.756	3.598	4.205	0.551
1.625	2.374	2.789	1.870	2.130	4.000	0.811	4.882	3.778	4.319	0.563
1.750	2.480	2.876	1.870	2.130	4.000	0.811	5.000	3.875	4.437	0.563
1.875	2.625	2.931	1.870	2.130	4.000	0.811	5.000	3.875	4.437	0.563
2.000	2.756	3.108	2.067	2.287	4.354	0.811	5.382	4.000	4.819	0.563
2.125	2.874	3.321	2.067	2.287	4.354	0.807	5.740	4.469	5.055	0.685
2.250	3.000	3.525	2.067	2.287	4.354	0.811	6.382	4.567	5.697	0.685
2.375	3.126	3.659	2.102	2.441	4.543	0.811	6.382	4.720	5.697	0.685
2.500	3.375	3.856	2.004	2.539	4.543	0.799	6.634	5.000	5.949	0.685
2.625	3.626	4.053	2.118	2.476	4.594	0.811	6.634	5.169	5.949	0.685
2.750	3.626	4.125	2.118	2.476	4.594	0.811	6.634	5.169	5.949	0.685
2.875	3.752	4.230	2.118	2.476	4.594	0.811	6.882	5.311	6.197	0.685
3.000	4.000	4.431	2.055	2.539	4.594	0.811	7.634	5.720	6.823	0.811
3.125	4.126	4.785	2.150	2.539	4.689	1.594	7.756	5.846	6.945	0.811
3.250	4.134	4.679	2.201	2.488	4.689	0.728	7.319	5.846	6.508	0.811
3.375	4.374	5.033	2.150	2.539	4.689	1.602	8.008	6.094	7.197	0.811
3.500	4.500	5.041	2.150	2.539	4.689	1.602	8.134	6.220	7.323	0.811
3.625	4.625	5.098	2.150	2.539	4.689	1.602	8.256	6.252	7.445	0.811
3.750	4.724	5.201	2.150	2.539	4.689	1.602	8.634	6.654	7.823	0.811
4.000	5.000	5.565	2.150	2.539	4.689	1.638	8.882	6.760	8.071	0.811
4.500	5.500	6.183	2.150	2.539	4.689	1.638	9.382	7.260	8.571	0.811
4.750	5.751	6.315	2.150	2.539	4.689	1.594	10.256	7.456	9.444	0.811
5.000	6.760	7.260	2.496	3.020	5.516	1.748	11.882	9.882	11.071	0.811
5.250	7.012	7.512	2.496	3.020	5.516	1.748	12.134	10.134	11.323	0.811
5.500	7.500	8.000	2.496	3.020	5.516	1.748	12.567	10.382	11.630	0.937

BIG BORE DIMENSIONS

Shaft Diameter	Box Bore Min Max		IB	ОВ	OAL		Gland Diameter	B(Min	CD Max	Bolt Slot
A	В	В	I	J	K	L	Gland OD			U
1.125	2.516	2.911	1.799	2.039	3.839	0.618	5.000	3.689	4.480	0.520
1.375	2.787	3.175	1.799	2.039	3.839	1.520	5.374	3.937	4.823	0.551
1.625	3.362	4.033	1.870	2.126	3.996	0.669	6.500	5.000	5.937	0.563
1.750	3.252	4.110	1.870	2.126	3.996	1.520	6.752	4.937	6.189	0.563
1.875	3.614	3.970	1.870	2.126	3.996	1.520	6.752	4.937	6.189	0.563
2.000	3.823	4.348	2.067	2.287	4.354	0.697	7.083	5.287	6.394	0.689
2.500	4.752	5.123	2.004	2.539	4.543	0.654	8.000	5.370	7.311	0.689
2.750	4.740	5.108	2.118	2.476	4.594	0.654	8.346	6.063	7.657	0.689
3.000	5.047	5.494	2.055	2.539	4.594	0.654	8.598	6.634	7.787	0.811
3.500	5.571	6.175	2.150	2.539	4.689	1.602	9.433	7.402	8.622	0.811
4.000	6.189	6.832	2.150	2.539	4.689	1.638	10.181	8.138	9.370	0.811

Other Products



METALLIC GASKETS

Thomson CANFLEX® spiral wound, cammprofile, high temperature, heat exchanger and ring joint gaskets. We manufacture gaskets from all common metals, exotic alloys and filler materials in all configurations for the most extreme applications.



FASTENERS

All thread studs – ASTM 193 Grade B7, B7M, B8, B8M, B16, ASTM A320 L7, L7M; heavy hex nuts – ASTM A194 Grade 2H, 2HM, 4, L7, L7M, 8 and 8M; Through hardened washers – ASTM F-436; custom coatings; specialty fabricated and machined studs; CANFLEX® approved thread lubricant.



SUPERLOK CANADA

Instrumentation Tube, Pipe, JIC and DIN Fittings. Instrumentation Ball, Bleed, Check, Double Block and Bleed, Needle, Plug, and Purge Relief Valves. Quick Connects and Filters. Flexible Metal Hose, Tubing and Accessories.



MECHANICAL SEALS

Advanced cartridge and component seals for pumps, mixers, compressors and other rotating equipment. Seal replacements for major brands such as John Crane, Flowserve, AES and more.



The A.R. Thomson Group was established in 1967 as a regional manufacturer & distributor of gaskets and other fluid containment products. With the rapid growth of oil and gas production, petrochemical, oil refining and pulp and paper industries, our manufacturing facilities expanded to meet increased demand for these products. Since 1967, we have developed our expertise and know-how to become the leader in solving fluid containment and control problems. No matter what your control or containment needs, we can help.

